

FMWCP1006 DATA SHEET

20 dB WR-34 Directional Waveguide Broadwall Coupler With UG-1530/U Square Cover Flange and E-Plane Coupled Port from 22 GHz to 33 GHz

The FMWCP1006 is a WR-34 Directional Broadwall waveguide coupler that operates in the frequency range of 22 to 33 GHz. This Waveguide component has a typical VSWR of 1.05:1. These designs are made of painted copper alloy and incorporate a broad wall configuration that result in a mid-band nominal coupling value of 10, 20, or 30 dB. Common applications for this component would be where power measurements are required within a system for measuring/sampling power or frequency monitoring with minimal signal loss to the main transmission line. Fairview Microwave offers a complete family of waveguide Crossguide and Broadwall couplers that are in-stock and ship same day.

Electrical Specifications*

Description	Min	Тур	Max	Units		
Frequency Range	22		33	GHz		
Directivity		35		dB		
Insertion Loss		dB				
Main Line VSWR	1.05:1					
Nominal Coupling Level		20		dB		

^{*} Values at 25°C, sea level

Mechanical Specifications

Size

Length Height 9 in [228.6 mm] 1.687 in [42.85 mm]

Configuration

Design Size

Input Flange

Flange Type Flange Designation Material

Material Plating Directional E-Plane Broadwall

WR-34

Square Cover UG-1530/U Copper Alloy Silver

Output Flange

Flange Type Square Cover Flange Designation UG-1530/U Material Copper Alloy Plating Silver

Coupled Flange(s)

Flange Type Square Cover Flange Designation UG-1530/U Material Copper Alloy Plating Silver

Compliance Certifications (visit www.FairviewMicrowave.com for current

document)

RoHS Compliant
REACH Compliant

12/17/2015

Fairnis on DEMAND.

Features:

- Broadwall Waveguide Coupler
- 20 dB Nominal Coupling Level
- 22 GHz to 33 GHz Frequency Range
- Body and Flanges made of Copper Alloy
- Low VSWR

Applications:

- Test Benches
- Radar
- Satellite
- Microwave Radio
- Attenuation Measurements
- Power Measurements
- Source Leveling

Fairview Microwave 1130 Junction Dr. #100 Allen, TX 75013

Tel: 1-800-715-4396 / (972) 649-6678

Fax: (972) 649-6689 www.fairviewmicrowave.com sales@fairviewmicrowave.com



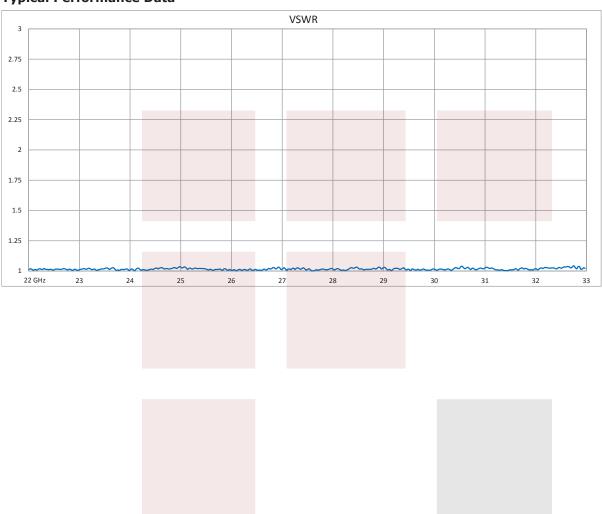


Plotted and Other Data

Notes:

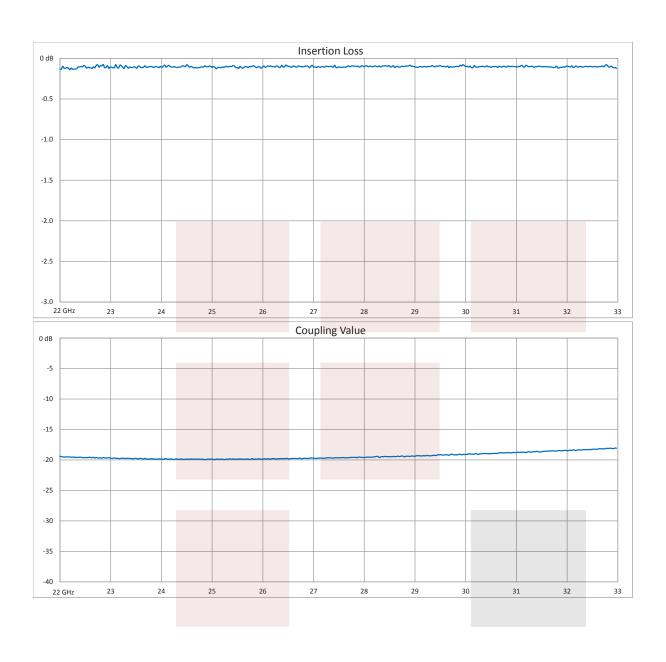
• Values at 25 °C, sea level

Typical Performance Data

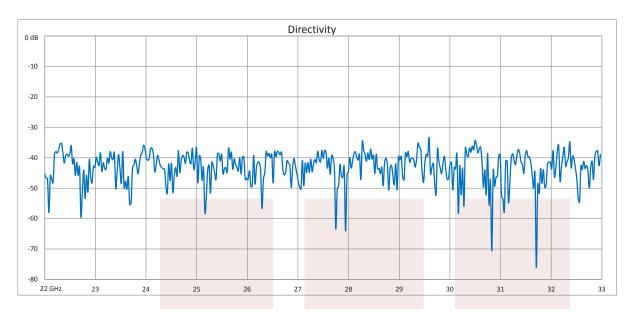












20 dB WR-34 Directional Waveguide Broadwall Coupler With UG-1530/U Square Cover Flange and E-Plane Coupled Port from 22 GHz to 33 GHz from Fairview Microwave is in-stock and available to ship same-day. All of our RF/microwave products are available off-the-shelf from our ISO 9001:2008 certified facilities in Allen, Texas. Fairview Microwave is RF on-demand.

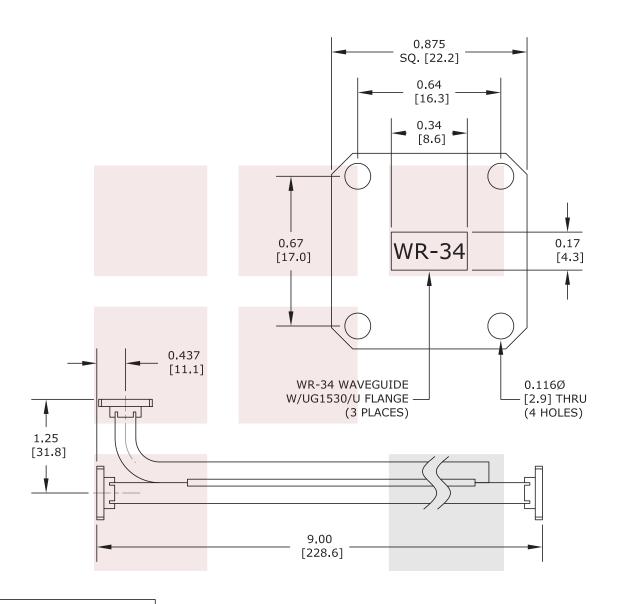
For additional information on this product, please click the following link: 20 dB WR-34 Directional Waveguide Broadwall Coupler With UG-1530/U Square Cover Flange and E-Plane Coupled Port from 22 GHz to 33 GHz FMWCP1006

URL: https://www.fairviewmicrowave.com/20-db-wr-34-directional-waveguide-broadwall-coupler-ug1530-square-e-fmw-cp1006-p.aspx

The information contained in this document is accurate to the best of our knowledge and representative of the part described herein. It may be necessary to make modifications to the part and/or the documentation of the part, in order to implement improvements. Fairview Microwave reserves the right to make such changes as required. Unless otherwise stated, all specifications are nominal. Fairview Microwave does not make any representation or warranty regarding the suitability of the part described herein for any particular purpose, and Fairview Microwave does not assume any liability arising out of the use of any part or documentation.







^{*} THESE DIMENSIONS AND TOLERANCES SUPERSEDE NOTE #1 ON TITLE BLOCK.

FAIRVIEW MICROWAVE INC. ALLEN, TX 75013 WWW.FAIRVIEWMICROWAVE.COM	NOTES: 1. UNLESS OTHERWISE SPECIFIED ALL DIMENSIONS ARE NOMINAL. 2. ALL SPECIFICATIONS ARE SUBJECT TO CHANGE WITHOUT NOTICE AT ANY TIME. 3. DIMENSIONS ARE IN INCHES [mm].							
20 dB WR-34 Directional Waveguide Broadwall Coupler With UG-1530/U Square Cover Flange and E-Plane Coupled Port from 22 GHz to 33 GHz	DWG NO FMWCP1006			CAGE CODE 3FKR5				
	CAD FILE 041316	SHEET	SCALE	N/A	SIZE A	2233		